


C Geollision





Al Face Recognition on Edge Increase Convenience, Decrease Waiting Lines



Position Free Facial Recognition



Time and Attendance



Conference Registration



Unknown/Unwelcome List Alarm

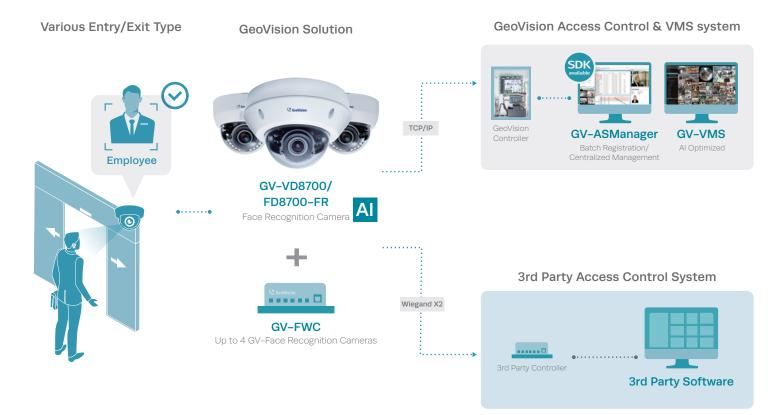


Access Control



Visitor Management

Structure Diagram



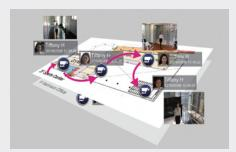
VMS AI Optimized



Face Search



Storyline Playback



Visual Route on Face Detected

Scenarios-



Factory

- Unknown/Unwelcome List Alarm
- Time & Attendance



Office

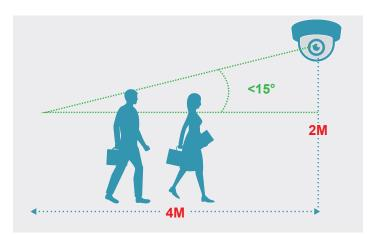
- VIP Notification
- Conference Registration



Apartment

- Access Control
- Enhance Security

Installation-



Height & Distance

The more aligned the camera is to the front view of the face, the better the recognition results.

>15° <15°

Range

The recognition result is at its best when the target walks straight to the camera. The target stays within a 15 degree range.

Product Showcase



GV-VD8700/GV-FD8700-FR

- Edge face recognition
- 8MP H.265 Face Recognition Low Lux WDR IR Vandal Proof IP Dome
- Up to 10,000 face profiles can be defined in the camera's





- Effective for a distance of up to 4 m (13.12 ft) while
- Able to identify up to 10 persons simultaneously
- With a recognition time of within 2 seconds
- IP66/IK10 (GV–VD8700 only)



- Converter for Sending Access Card Data, paired to Face IDs, to Controllers.
- GV-FWC can connect 3rd party controllers through Wiegand interface.
- DC 12V / PoE+ (IEEE 802.3at)